


# CABINETRY PEOPLE





#### **DURABLE PLYWOOD** CONSTRUCTION

Stronger than particle board cabinets, for maximum longevity.



#### INCREDIBLE VALUE

It's rare to find this level of specification and value combined in one brand.



#### SOLID WOOD DOVETAIL DRAWERS

Solid wood dovetail drawer boxes with full-extension undermount glides for extra-wide storage.



#### QUICK SHIP

We'll ship out within 7 days. That's less than half the industry's standard lead-time.



#### SOFT CLOSE DOORS AND DRAWERS

For noise reduction and prolonged cabinet lifespan.



#### QUICK AND **EASY ASSEMBLY**

Comes with hardware preinstalled for your convenience.

## **NEED DESIGN HELP?**

Don't worry! We've got you covered!



# 3D COLOR RENDERINGS

We provide 3D renderings in color as well as black and white for extra detail—so you can really dream about living in your new space.





# COMPLETE QUOTE PACKAGE

List and price breakdown of each item for full budget control. We will ensure no item is overlooked, even down to the finishing panels and fillers.



Not sure how to measure your space? No time to visit a Lowes store? You've got questions, we've got answers! Contact us by phone, email or through our site.





# INSTALLATION INSTRUCTIONS

The layout you receive will also act as the install instructions to put your room together--like a handy map!



BY PHONE

Call us at 1.833.748.HUGO (4846)



BY EMAIL

Email us at info@hugoandborg.com



BY WEB

Visit our website at hugoandborg.com






























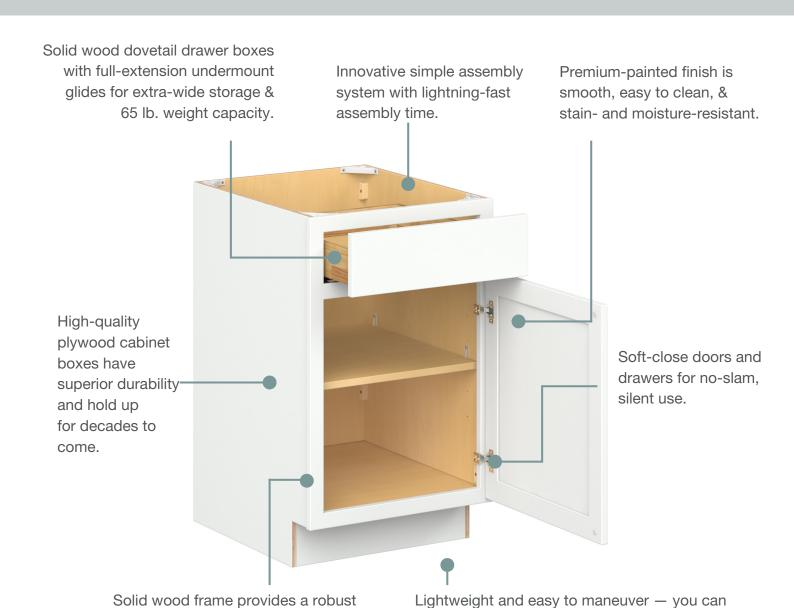


# CABINETRY FOR THE WHOLE HOME

It's easy to combine Hugo&Borg PRO cabinets to create functional and beautiful storage for your whole home: the mudroom, entertaining spaces, office, laundry room, bathroom and more!

## THE DIFFERENCE IS IN THE DETAILS

High quality is our standard—at a price everyone can afford.



and sturdy design.

assemble your cabinets solo.



#### **DOOR FRONTS**

Here's our door styles at a glance. Each style comes in a wide choice of door and drawer sizes and are available separately so you can create your ideal layout. Ask in store or visit hugoandborg.com for more details.





GLENDALE

**JASPER** 

#### **CREATE A CUSTOM LOOK**

Combining door styles adds a dynamic and polished look to every space. Not only does this add visual interest, but opens your décor colour palette even more!

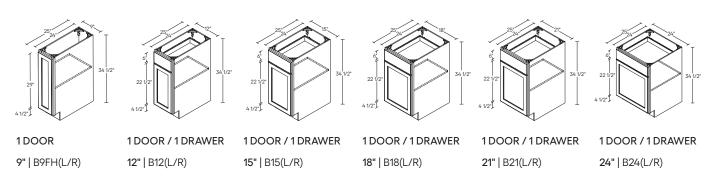


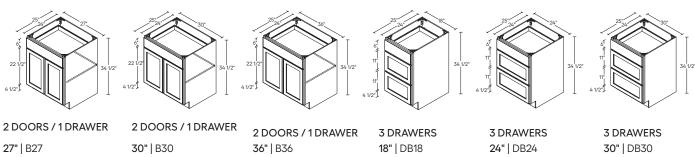
#### **BASE CABINET OPTIONS**

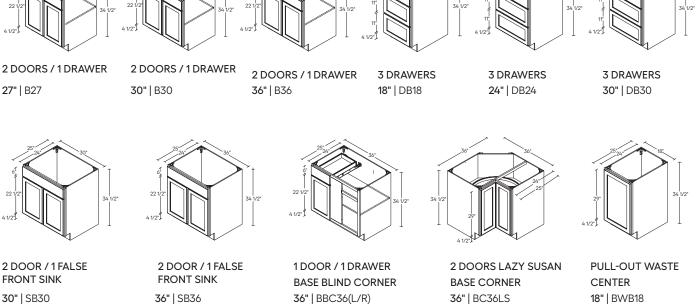
Choose from our extensive collection of base cabinets available in all the shapes and sizes you need.

These cabinets are 34 ½" high including cut kick x 24" deep. Width options are listed with each cabinet.

#### BASE CABINETS >





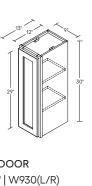


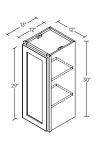
Bins not included.

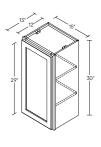
#### WALL CABINET OPTIONS

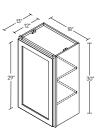
Choose from our extensive collection of wall cabinets available in all the shapes and sizes you need. Our wall cabinets are 12" deep. Height and width options are listed with each cabinet.

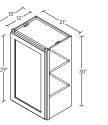
#### WALL CABINETS >

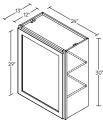












1DOOR 9" | W930(L/R)

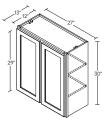
1DOOR 12" | W1230(L/R)

1DOOR 15" | W1530(L/R)

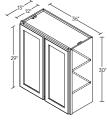
1DOOR 18" | W1830(L/R)

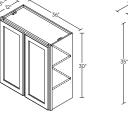
1DOOR 21" | W2130(L/R)

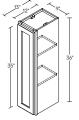
1DOOR 24" | W2430(L/R)

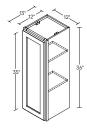


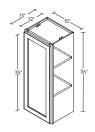












2 DOORS 27" | W2730

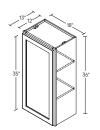
2 DOORS **30" | W**3030

2 DOORS **36"** | W3630

1DOOR 9" | W936(L/R)

1DOOR 12" | W1236(L/R)

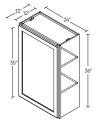
1DOOR 15" | W1536(L/R)



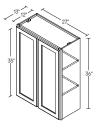
1DOOR 18" | W1836(L/R)



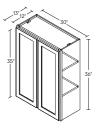
1DOOR 21" | W2136(L/R)



1DOOR 24" | W2436(L/R)



2 DOORS 27" | W2736

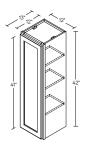


2 DOORS **30"** | W3036

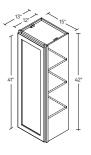


2 DOORS **36"** | W3636

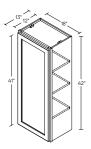
#### WALL CABINETS >



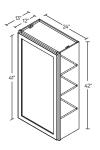
1 DOOR 12" | W1242(L/R)



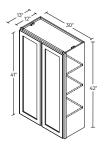
1 DOOR 15" | W1542(L/R)



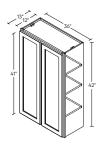
1 DOOR 18" | W1842(L/R)



1 DOOR 24" | W2442(L/R)

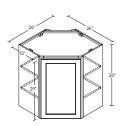


2 DOORS 30" | W3042

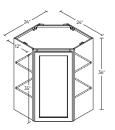


2 DOORS 36" | W3642

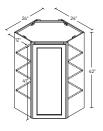
#### WALL CORNER CABINETS >



1 DOOR WALL CORNER 24" | WA2430(L/R)

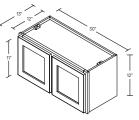


1 DOOR WALL CORNER 24" | WA2436(L/R)

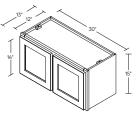


1DOOR WALL CORNER 24" | WA2442(L/R)

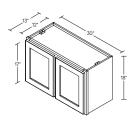
# WALL BRIDGE CABINETS



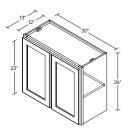
2 DOORS WALL BRIDGE 30" | W3012



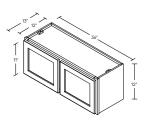
2 DOORS WALL BRIDGE 30" | W3015



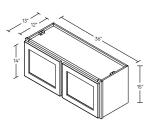
2 DOORS WALL BRIDGE 30" | W3018



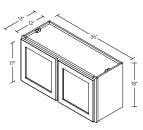
2 DOORS WALL BRIDGE 30" | W3024



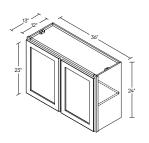
2 DOORS WALL BRIDGE 36" | W3612



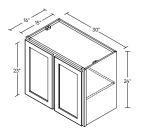
2 DOORS WALL BRIDGE 36" | W3615



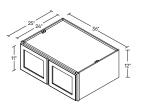
2 DOORS WALL BRIDGE 36" | W3618



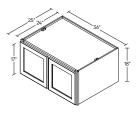
2 DOORS WALL BRIDGE **36"** | W3624



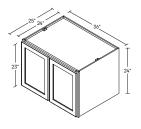
2 DOORS WALL BRIDGE **30"** | W302415



2 DOORS WALL BRIDGE 36" | W361224



2 DOORS WALL BRIDGE **36"** | W361824

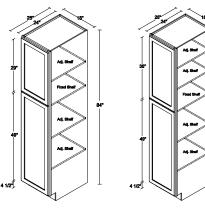


2 DOORS WALL BRIDGE 36" | W362424

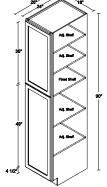
#### TALL CABINET OPTIONS

Choose from our extensive collection of tall cabinets available in all the shapes and sizes you need.

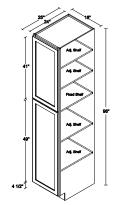
#### PANTRY CABINETS >



2 DOORS 18" | U1884(L/R)



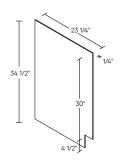
2 DOORS 18" | U1890(L/R)

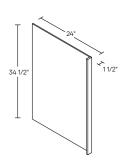


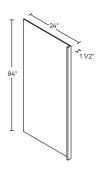
2 DOORS 18" | U1896(L/R)

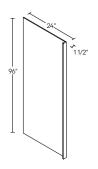
#### **COLOR-MATCHED ACCESSORIES**

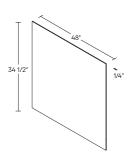
#### COLOR-MATCHED ACCESSORIES >











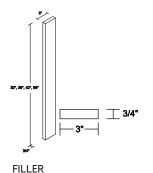
**BASE END PANEL** 1/4 x 34 1/2 x 23 1/4" | BFEP2435

DISHWASHER END PANEL 11/2 x 34 1/2 x 24" | DEP1.535

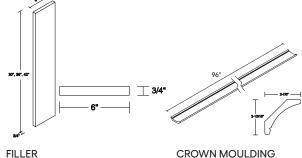
REFRIGERATOR END PANEL 11/2 x 84 x 24" | REP2484

REFRIGERATOR END PANEL 11/2 x 96 x 24" | REP2496

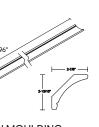
ISLAND PANEL 48 x 34 1/2 x 1/4" | IP4835



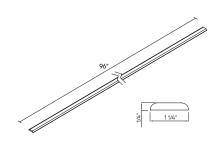
3 x <sup>3</sup>/<sub>4</sub> x 30" | F330 3 x <sup>3</sup>/<sub>4</sub> x 36" | F336 3 x <sup>3</sup>/<sub>4</sub> x 42" | F342 3 x <sup>3</sup>/<sub>4</sub> x 96" | F396



6 x <sup>3</sup>/<sub>4</sub> x 30" | F630 6 x <sup>3</sup>/<sub>4</sub> x **36**" | F636 6 x <sup>3</sup>/<sub>4</sub> x 42" | F642

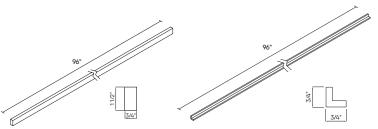


**CROWN MOULDING** 96 x 1 x 4" | MCROWN8



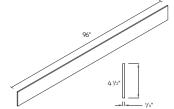
**SCRIBE MOLDING** 96 x 1/4 x 1 1/4" | SBM96

#### COLOR-MATCHED ACCESSORIES >



SQUARE EDGE MOLDING  $96 \times \sqrt[3]{4} \times 11/2$ " | SEM96

OUTSIDE CORNER MOLDING 96 x <sup>3</sup>/<sub>4</sub> x <sup>3</sup>/<sub>4</sub>" | OCM96



TOE-KICK 96 x 1/4 x 4 1/2" | TK96



TOUCH-UP KIT (TUK)

Available per collection finish. Kit includes one marker, one wax touch-up stick and one foam pad.



#### **LOOKING FOR MORE OPTIONS?**



Check out our Hugo&Borg Designer Series: our fully-assembled program with 10 doors styles and greater designability, with the same great value and lead time!





**BEAUMONT** 



MONTCLAIRE



JOLIE



**BELCOURT** 



CHARLESBERG



LORETTE



**ROSEMONT** 



SAVANE



**RIVIERA** 



